

## Membership: How to guide

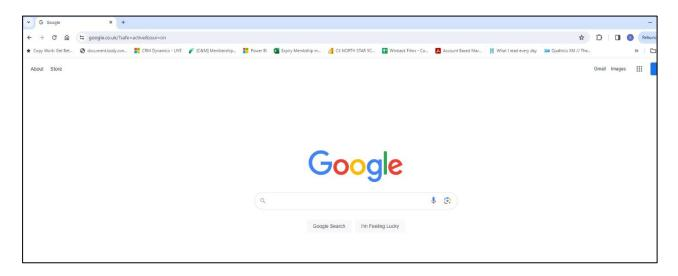
Log in to the Member Dashboard for the first time.

## How to login to the member dashboard for the first time.

This guide explains how to log in to your Member dashboard for the first time. Once logged in you'll be able to access your membership details, examination bookings/results, certificates and more.

1. Begin by launching your preferred internet browser on your device.


Note: For optimal performance, we recommend using Google Chrome.



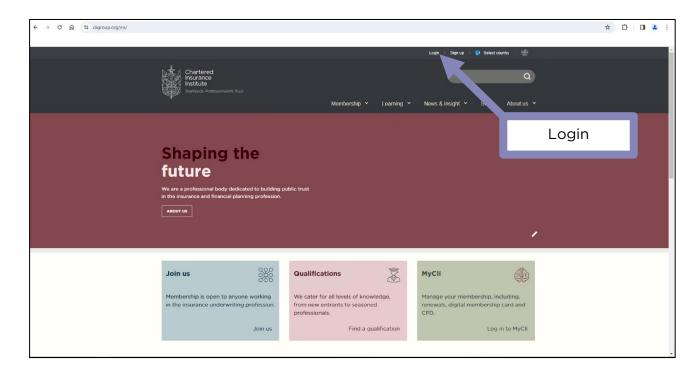
2. To access the Chartered Insurance Institute (My CII) website go to, www.ciigroup.org

To access the Personal Finance Society (My PFS) website go to, www.thepfs.org

Please note: The process for accessing the Member Dasboard is the same for CII and PFS members. We will now show you the steps you should take to update your details on the CII website. The same steps can be followed on the PFS website.



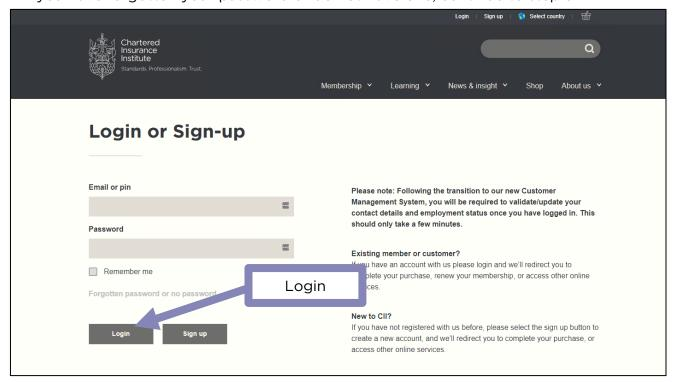
3. Once the webpage has loaded, select 'Login' on the top right-hand sided.



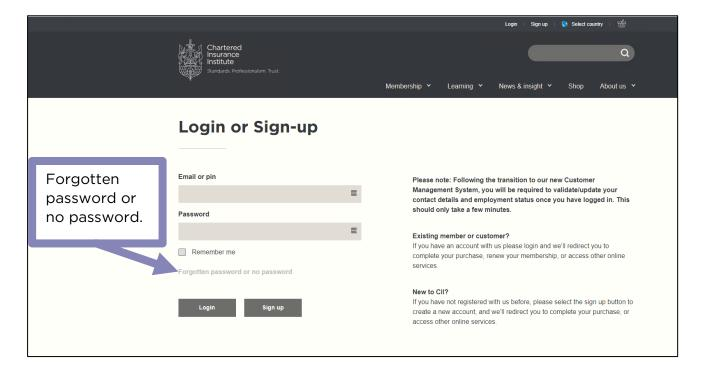
4. Log in using your PIN or email address and password.

Your PIN number can be found in your welcome to membership email. If you have not received a welcome email, please contact our customer services team at <a href="mailto:customer.serv@cii.co.uk">customer.serv@cii.co.uk</a>

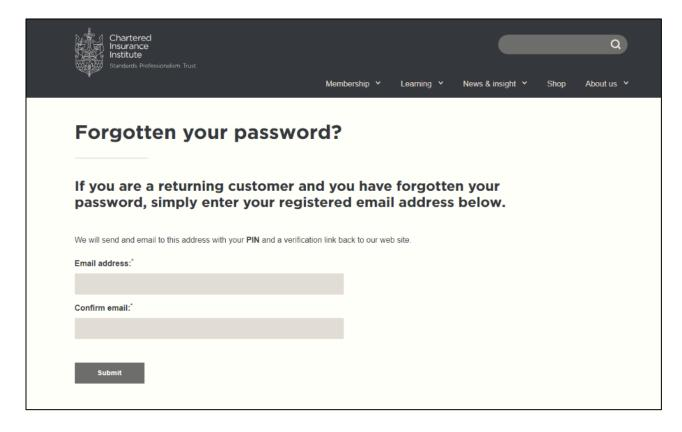
If you have forgotten your password or do not have one, continue to step 5.



5. If this is your first-time logging in to the website you will need to set up a password. You can do this by clicking the 'Forgotten password or no password' link at the bottom of the Login section.



6. You should now see the screen below. Please enter and confirm your email address and click **'Submit'**. You will receive an email with a verification link. Click the link in the email and follow the steps to set up a password.



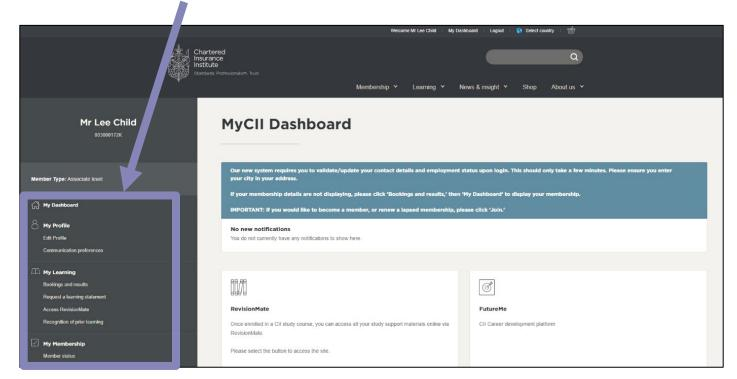
6. Once you've set up a password, log in to the website using your PIN/email and password. You should be directed to the Member Dashboard.

## The Member Dashboard

The Member Dashboard provides quick access to a range of key features and member-exclusive benefits. Here are some of the things you can do from the Member Dashboard:

- Update your personal details including your email and address.
- Select your communication preferences.
- Edit your membership details including your Local Institute and Community
- View your exam bookings and results.
- Access Perks our affinity benefits scheme
- Log in to FutureMe our member exclusive learning and development platform.

Please use the links on the left hand-side of your screen to navigate the member area.



## Getting in touch with us

If you have any questions or issues regarding this process or your membership, please contact us on the details below.

**Customer Services** Chartered Insurance Institute tel: +44 (0)20 8989 8464 customer.serv@cii.co.uk ciigroup.org

Follow us on:









**Customer Services** Personal Finance Society tel: +44 (0)20 8530 0852 customer.serv@thepfs.org thepfs.org

Follow us on:





